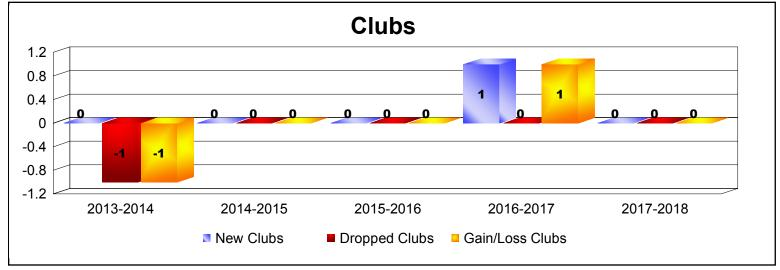
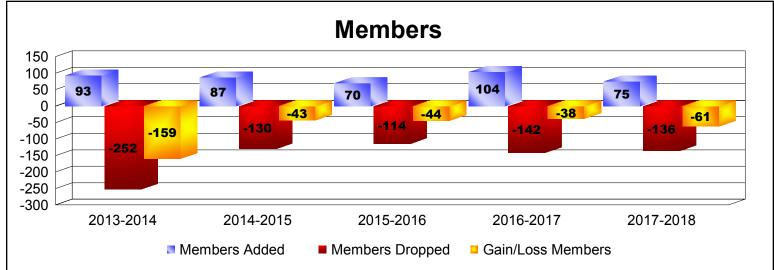
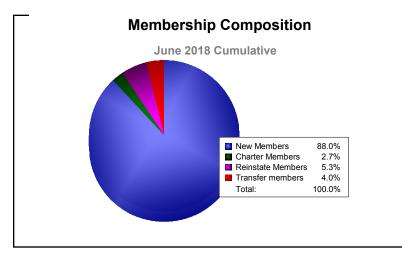
District 14 E

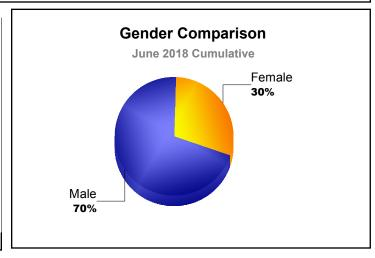
As of June 2018 Cumulative

Year	New Clubs	Dropped Clubs	Gain/ Loss Clubs	New Members	Charter Members	Reinstate Members	Transfer Members	Total Member Added	Total Members Dropped	Gain/ Loss Members
2013-2014	0	-1	-1	72	0	2	19	93	-252	-159
2014-2015	0	0	0	82	0	1	4	87	-130	-43
2015-2016	0	0	0	64	0	4	2	70	-114	-44
2016-2017	1	0	1	70	31	2	1	104	-142	-38
2017-2018	0	0	0	66	2	4	3	75	-136	-61
Average	0	0	0	71	7	3	6	86	-155	-69









MBR0065 Page 1 of 1 8/27/2018 9:21:08AM